







Mission Statement

MISSION STATEMENT:

Heritage Building Company exists to glorify the Lord Jesus Christ through providing the highest quality storage solutions for our customers and cultivating a godly working environment for our team.

TABLE OF CONTENTS

Shed Viewer	2 – 3
Tradition Series	4 – 5
Estate Series	6 - 7
Legacy Series	8 - 9
Porch Packages	10 - 11
Your Barn Inside and Out	12 – 13
Garage Packages	14 – 15
Dormer Packages	16 – 17
Gazebos and Economy Metal	18 – 19
All Options	20 – 22
Endless Possibilities	23
Color Options	24
Delivery Information / Turnaround Times	25
Purchasing Options / Warranty and Guarantee	25



Our Shed Viewer helps you to design and visualize your new Heritage building. This online tool allows you to choose from the following options and get a cost estimate in minutes.



1) STYLES

- STRUCTURES
 - Tradition Lofted
 - Tradition Utility
 - Tradition Studio
 - Estate Lofted
 - Estate Utility
 - Estate Studio
 - Legacy Lofted
 - Legacy Utility
 - Legacy Studio
- PORCH PACKAGES
- ROLL-UP GARAGE PACKAGES
- SECTIONAL GARAGE PACKAGES
- DORMER PACKAGES



2) SIZE

Wide range of sizes available







3) DOORS, WINDOWS & EXTERIOR OPTIONS

Customize your shed to fit your needs with a great selection of options



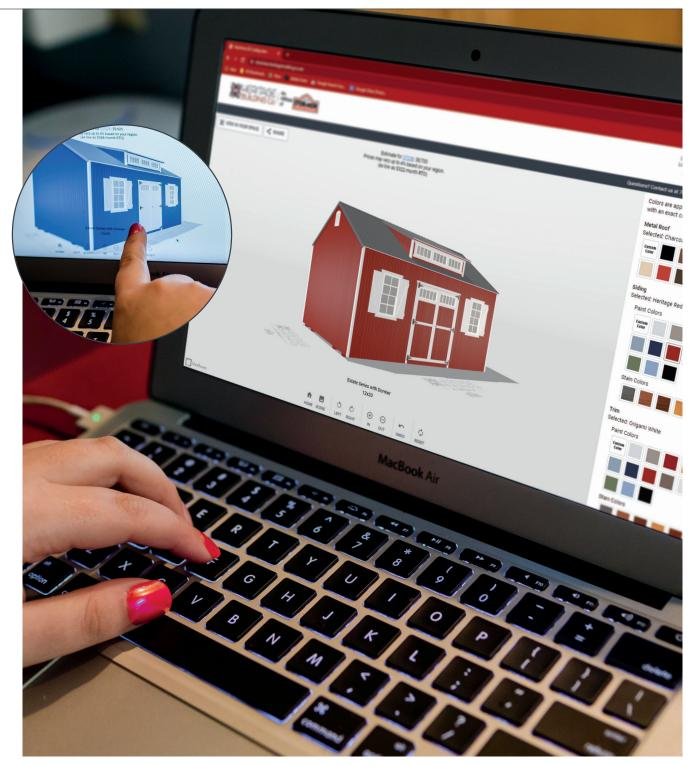
4) COLORS

Wide range of colors to choose from




5) FLOORING & INTERIOR

Shed Viewer



Visit HeritageBuildingCo.net and get started on your own custom shed design!

Tradition Series



Tradition Utility 10x12 Origami White with Black Metal RoofShown with Upgraded Accent Doors





Tradition Utility 8x8 Barnwood Gray with Argos Trim and Galvalume Metal Roof Shown with Upgraded 9-Lite Fiberglass Door



Tradition Lofted 8x12 Black with Origami White Trim and Black Metal Roof
Additional Trim Cost



Tradition Utility 10x20 Dual Color Butternut Urethane and Navajo White with Navajo White Trim and Black Metal Roof
Shown with Upgraded Accent Doors and Trim



Tradition Studio 12x20 Navajo White with Butternut Urethane Shutters and Door and Galvalume Metal Roof
Shown with Upgraded Accent Doors

Also available in End Porch, Side Porch, Deluxe Porch and Garage Packages Dormer Package available on Utility only

JOISTS

- 8', 10', 12' and 14' wides receive 2x6
- 8', 10', 12' and 14' wides are 16" on center
- Lag screws in floor

RUNNERS

- 8' and 10' wides receive **two runners** (skids)
- 12' and 14' wides receive **four runners** (skids)

STUDS

- All widths receive 16" on center
- All studs are premium #2 European Spruce

TOP PLATE

- Interlocked Corners
- Hurricane screws through top plate and every other truss
- 2x8 top plate

SIDING

• 3/8" 8" on center grooved LP® SmartSide® with 5/50 year limited warranty

TRUCCES

- All standard lengths receive 24" on center (16" on center is available at additional cost)
- All Tradition Series receive **2x4 trusses**
- Crossties (Utility style only)

FLOORING

• All Tradition Series receive 34" LP Legacy® Flooring

PAINT/URETHANE

- All Tradition Series receive paint/urethane
- Trim color is the same as siding color (color can be added for additional fee)

DELUXE PAINTED VENT

• Receives same color as trim

40 YEAR PAINTED METAL ROOF / 25 YEAR GALVALUME

RAMPAGE DOOR AVAILABLE ON TRADITION SERIES

- Built-in Ramp
- 1500lb Weight Capacity
- Ramp Availability: 6x6 and 6x7*
 *depending on size and style

12' WIDES ARE MEASURED EAVE TO EAVE











Also available in End Porch, Side Porch, Deluxe Porch and Garage Packages Dormer Package available on Utility only

JOISTS

- 8', 10', 12' and 14' wides receive 2x6
- 8', 10', 12' and 14' wides are 16" on center
- Lag screws in floor

RUNNERS

- 8' and 10' wides receive **two runners** (skids)
- 12' and 14' wides receive **four runners** (skids)

STUDS

- All widths receive 16" on center
- All studs are premium #2 European Spruce

TOP PLATE

- Interlocked Corners
- Hurricane screws through top plate and every other truss
- 2x8 top plate

SIDING

• 3/8" 8" on center grooved LP® SmartSide® with SilverTech® radiant barrier with 5/50 year limited warranty

TRUSSES

- All standard lengths receive 24" on center (16" on center is available at additional cost)
- All Estate Series receive **2x4 trusses**
- Crossties (Utility style only)

FLOORING

• All Estate Series receive 3/4" LP ProStruct® Flooring

PAINT/URETHANE

- All Estate Series receive paint/urethane
- Trim may receive different **paint/urethane** color than siding color

DELUXE PAINTED VENT

• Receives same color as trim

40 YEAR PAINTED METAL ROOF / 25 YEAR GALVALUME RAMPAGE DOOR AVAILABLE ON ESTATE SERIES

- Built-in Ramp
- 1500lb Weight Capacity
- Ramp Availability: 6x6 and 6x7
 - *depending on size and style

12' WIDES ARE MEASURED EAVE TO EAVE



Estate Lofted 10x20 Dual Color Heritage Blue and Origami White with Origami White Trim and Charcoal Metal Roof



Estate Utility 10x20 Heritage Red with Origami White Trim and Galvalume Metal Roof



Estate Lofted 12x28 Butternut Urethane with Navajo White Trim, Burnished Slate Metal Roof and 6x7 Rampage Door



Estate Studio 10x16 Heritage Blue with Origami White Shutters and Door and Galvalume Metal Roof










Estate Series



Legacy Series



Legacy Utility 10x16 Heritage Blue with Origami White Trim and Black Metal Roof





Legacy Utility 10x16 Navajo White with Redwood Urethane Trim and Copper Penny Metal Roof



Legacy Lofted 10x20 Chestnut Brown Urethane with Origami White Trim and Bright White Metal Roof



Legacy Utility 10x16 Custom Color with Origami White Trim and Moire Black Shingle Roof



Legacy Studio 12x20 Sage Green with Butternut Urethane Trim, Shutters and Door and Galvalume Metal Roof

Also available in End Porch, Side Porch, Deluxe Porch and Garage Packages Dormer Package available on Utility only

JOISTS

- 8', 10', 12' and 14' wides receive 2x6
- 8′, 10′, 12′ and 14′ wides are 16″ on center
- Lag screws in floor

RUNNERS

- 8' and 10' wides receive **two runners** (skids)
- 12' and 14' wides receive **four runners** (skids)

STUDS

- All widths receive 16" on center
- All studs are premium #2 European Spruce

TOP PLATE

- Interlocked Corners
- Hurricane screws through top plate and every other truss
- 2x8 top plate

SIDING

- 3/8" 8" on center LP® Lap Siding with 5/50 year limited warranty
- 7/16" LP® TechShield® Radiant Barrier OSB

TRUSSES

- All standard lengths receive 24" on center (16" on center is available at additional cost)
- All Legacy Series receive **2x4 trusses**
- Crossties (Utility style only)

FLOORING

• All Legacy Series receive 3/4" LP ProStruct® Flooring

PAINT/URETHANE

- All Legacy Series receive **paint/urethane**
- Trim may receive different **paint/urethane** color than siding color

ACCENT DOORS

• Receives same color as trim or may choose any **paint/urethane** color

DELUXE PAINTED VENT

• Receives same color as trim

40 YEAR PAINTED METAL ROOF / 25 YEAR GALVALUME 12' WIDES ARE MEASURED EAVE TO EAVE











END PORCH PACKAGE

(3) 2x3 Windows9-Lite Fiberglass DoorDouble Barn Doors4' End PorchComposite Decking4x4 LP® SmartSide® Painted Posts

MID PORCH PACKAGE

(2) 2x3 Windows9-Lite Fiberglass DoorDouble Barn Doors4x8 Mid PorchComposite Decking

SIDE PORCH PACKAGE

(2) 2x3 Windows9-Lite Fiberglass DoorDouble Barn Doors4x8 Side PorchComposite Decking4x4 LP® SmartSide® Painted Posts

DELUXE PORCH PACKAGE

Shown on Opposite Page
(5) 2x3 Windows
9-Lite Fiberglass Door
Double Barn Doors
Deluxe Wrap Around Porch
Composite Decking
4x6 Posts Wrapped and Painted Trim Color



Estate Utility End Porch 10x24 Origami White with Butternut Urethane Trim and Galvalume Metal Roof Shown with Optional Craftsman Shutters



Estate Lofted 10x20 Mid Porch Sage Green with Navajo White Trim and Forest Green Metal Roof Photo Shows Options Not Included in the Package



Estate Lofted Side Porch 12x20 Barnwood Gray Urethane with Origami White Trim and Black Metal Roof Photo Shows Options Not Included in the Package





Porch Packages



Estate Lofted Deluxe Porch 12x28 Gray Shadow with Black Trim and Black Metal Roof


Your Barn Inside and Out








Garage Packages







ROLL-UP GARAGE PACKAGE

12" On Center Floor Joists Solid Fiberglass Door 2x3 Window 9x7* Roll-Up Garage Door * multiple door sizes available

SECTIONAL GARAGE PACKAGE

12" On Center Floor Joists Solid Fiberglass Door 2x3 Window 9x7* Sectional Garage Door * multiple door sizes available








DORMER PACKAGE WITH 12' DORMER

Building must be 16' or longer Accent Doors Z Shutters on Windows Transom Windows in Doors (2) 3x3 Windows

(4) Transom Windows in Dormer

DORMER PACKAGE WITH 8' DORMER

Building must be 12' or longer Accent Doors Z Shutters on Windows Transom Windows in Doors (2) 2x3 Windows





Estate High Wall Utility 12x24 with 12' Dormer Beige with Origami White Trim and Brown Metal Roof



Estate High Wall Utility 10x20 with 8' Dormer Origami White with Ebony Urethane Trim and Black Metal Roof





Dormer Packages



Estate High Wall 12x24 with 12' Dormer Burgundy with Origami White Trim and Black Metal Roof



Gazebos

Outdoor spaces offer an invitation to relaxation and fun. Gazebos help create the perfect spot to spend quality time with the whole family or relax in solitude and shade. Made from top-quality vinyl or wood, gazebos are durably elegant and will be useful and attractive for years to come.



10x10 Value Vinyl Gazebo with Red Metal Roof




7x9 Deluxe Glider Teahouse

Economy Metal





10x16 Economy Metal



10x24 Economy Metal

ECONOMY METAL

6x6 Roll-Up Garage Door
All Economy Metal receive 3/4" flooring
2x6 Floor Joists
25 Year Metal
Available in 10x12, 10x16, 10x20 and 10x24 sizes
Electrical Package can be added
No additional addons available



All Options



2x3 Window Brown or White



3x3 Window Brown or White



24" Workbench



Composite Decking



Craftsman Shutters



Gable Accent



Loft





3 Tier Shelving









Dual Color



Electrical Package







Shingled Roof

All Options (CONTINUED)





Rampage Door



Ramp (Single Door or Double Door)



Single Wood Barn Door



Solid Fiberglass Door



Transom Windows



Z Shutters

Endless Possibilities





Man Cave



She Shed



Handyman Shop



Garden Shed



We Shed



Hunting/Fishing Cabin



Music Studio



Home Office



Color Options

PAINT COLOR OPTIONS



URETHANE COLOR OPTIONS



METAL ROOF COLOR OPTIONS



*Upgrade Charge

DELIVERY

The Heritage Building Company "Complete" Delivery System removes all stress from the delivery process. Keeping several key points in mind, we provide a quick and efficient building delivery:

FREE DELIVERY AND SET UP WITHIN 30 MILES

- Delivery and set up is free up to 30 miles from the dealer lot.
- Any distance of 31 miles or more from the dealer lot is subject to an additional charge of \$4.00 for 8', 10' and 12' wides, and \$7.00 for 14' wides per mile.
- Free set up includes the leveling of your building with driver or customer supplied concrete blocks and driver supplied pressure treated shims.
- Heritage drivers can supply concrete blocks at \$3.00 per block, and shims at a \$5.00 flat rate, both of which are payable to the driver at time of delivery.
- If your property is accessible with a truck and trailer or mule, site preparation is unnecessary.
- Site preparation will be needed if your site is more than 3 feet out of level.

Note: Customers are responsible for understanding local city and county requirements regarding shed placement on their property. Customers are also responsible for obtaining all necessary permits.

SITE PREPARATION

The delivery driver will contact customers directly to schedule barn delivery. Customers can help to ensure a fast and thorough delivery with proper site preparation. Please use the following checklist to help prepare for your barn delivery:

- A truck and trailer, which are used to deliver buildings, require a tremendous amount of space. Be prepared for a vehicle of this size to be on your property.
- Customers should remove tree limbs, stumps, large rocks or other obstacles from the area.
- Please make the driver aware of low wires, septic tanks and other potential hazards on your property.
- When a customer's property is fenced, there must be an opening one foot wider than the building in order to move a building through the fence. Customers must be prepared to remove portions of the fence to ensure safe barn delivery if necessary. Heritage personnel cannot assist with fence removal.
- Heritage personnel have the right to refuse delivery and set-up to any site they determine unsafe or inaccessible.
- The perfectly prepared spot to unload and install a building would be one that is leveled with a gravel base or a concrete pad. Why? This foundation reduces the possibility of settling. If a prepared foundation like this is not available, then concrete blocks will be used.

TRANSPORT TO YOUR PROPERTY

Heritage barns are 100% fully constructed when delivered to your property. Upon arrival to the site, our drivers use their experience and know-how to maneuver the truck and trailer, which transports your barn, into the desired location.

For more difficult conditions or for properties with limited accessibility and obstacles, Heritage drivers utilize our Mule Machine. Similar examples are shown in the photos.





PURCHASING OPTIONS

Cash: We accept full payment at the time of purchase by cash, check, money order, cashier's check or credit card.

Cash Upon Delivery: We offer a Cash Upon Delivery option which means a minimum of 50% down is required at the time of purchase with the remaining balance to be paid upon delivery.

90 Days Same As Cash: This option allows customers up to 90 days from date of order confirmation to pay in full without incurring rental fees.

Rent-to-Own: Heritage offers a 24, 36, 48, and 60 month Rent-to-Own "no credit check" Option

*Please allow 5 days for all checks to be processed before final approval.

TURNAROUND TIMES

Under normal circumstances and weather permitting, buildings on a sales lot can **TYPICALLY** be delivered within 5 – 10 business days.

Under normal circumstances and weather permitting, *custom orders* can **TYPICALLY** be delivered within 15 – 30 business days.

Note: Non-standard options, multiple options or peak season may add additional days to the lead time.

WARRANTY AND GUARANTEE

Five Year Craftsmanship Warranty on all buildings LP° SmartSide° with 5/50 year Limited Warranty LP° 3/8" lap siding with 5/50 year Limited Warranty Paint 5 Year No Crack No Peel No Fade Urethane 5 Year No Crack No Peel No Fade 40 Year Painted Metal Warranty / 25 Year Galvalume Warranty LP° ProStruct Flooring 10 Year



Where innovation and quality is our heritage

www.HeritageBuildingCo.net

